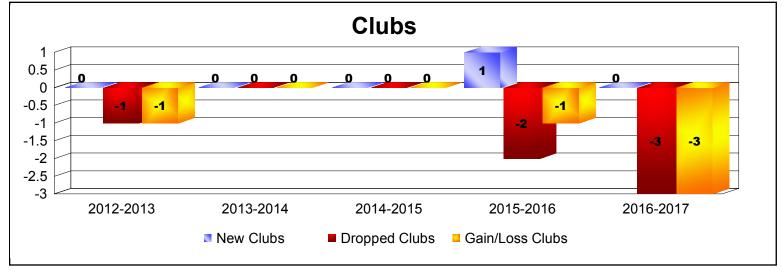
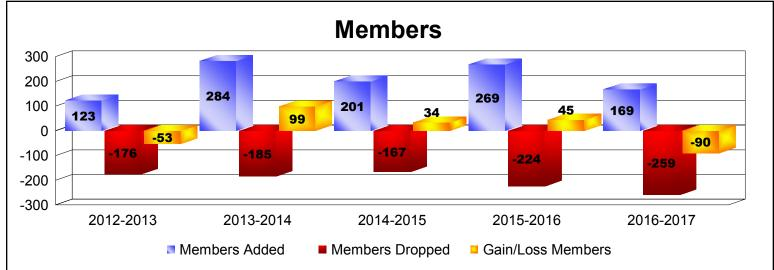
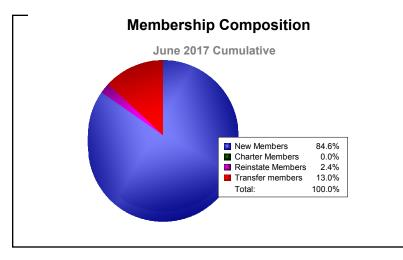
District 335 D

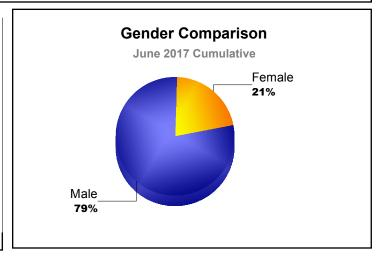
As of June 2017 Cumulative

Year	New Clubs	Dropped Clubs	Gain/ Loss Clubs	New Members	Charter Members	Reinstate Members	Transfer Members	Total Member Added	Total Members Dropped	Gain/ Loss Members
2012-2013	0	-1	-1	123	0	0	0	123	-176	-53
2013-2014	0	0	0	280	0	2	2	284	-185	99
2014-2015	0	0	0	199	0	2	0	201	-167	34
2015-2016	1	-2	-1	248	20	0	1	269	-224	45
2016-2017	0	-3	-3	143	0	4	22	169	-259	-90
Average	0	-1	-1	199	4	2	5	209	-202	7









MBR0065 Page 1 of 1 7/21/2017 12:50:36PM